

Table of contents

Chapter 2

Introduction

page 3

Chapter 2

Ready to use

Page 5

Chapter 4

Power of the platform

page 11

Chapter 5

Best of both worlds

page 14

Chapter 3

Connected and continuous innovation

page 9

Chapter 6

Bottom line

page 15



Introduction

Successful transformation requires a tightly coupled analytic strategy. Whether you're focused on growing profitability, diversifying your workforce, optimizing your supply chain or improving your customer experience – analytics is key to your success and speed matters.

Research shows that analytic leaders outpace their competitors by investing in their data so that it can be used in daily decisions and trusted to predict what happens next. They focus on making data easy to access, simple to understand and efficient for everyone to use.

Fusion Analytics

Applications customers who want insights without delay. With Fusion Analytics, your finance, HR, procurement, sales and marketing teams can finally collaborate around a single trusted view of performance and put more data into decisions.



Introduction

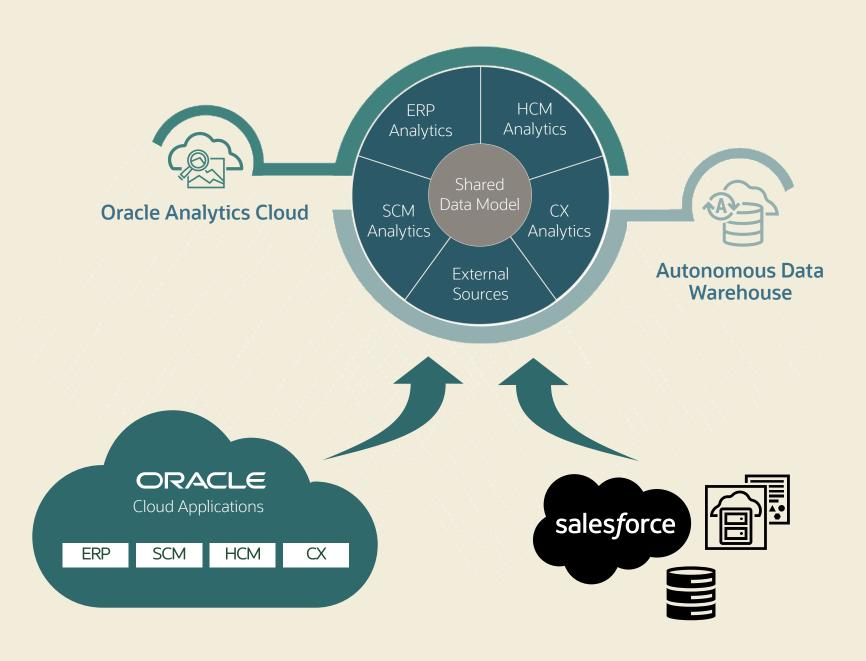
Fusion Analytics is a SaaS application that's designed to deliver personalized insights for all your Oracle Fusion Cloud Applications.

- Library of ready to use metrics and dashboards for faster collaboration
- Oracle managed data platform with prebuilt pipelines and data models
- Two dozen use cases out of the box for ERP, HCM, SCM, and CX
- Continuous innovation that's connected to your Oracle Cloud Applications
- A cloud platform for extending the application with non-Fusion data

We believe that every Oracle Cloud Applications customer should start their analytic journey with Fusion Analytics."

—TK Anand, Executive Vice President, Oracle

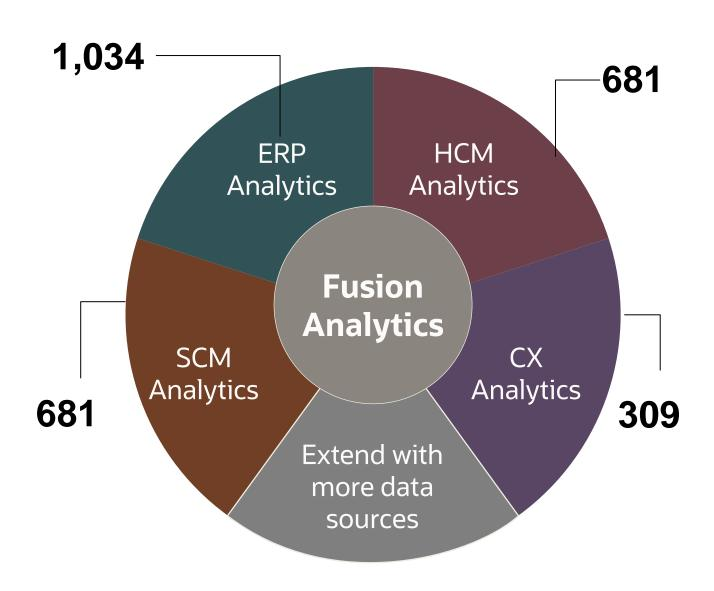
Oracle Fusion Analytics





Ready to use

Prebuilt Metrics



When your decisions depend on data and you can't wait for a long deployment, you need Fusion Analytics. With a library of over 2,300 metrics and 70 connected data models you can turn it on tomorrow and let Oracle do the heavy lifting for you.

Turn it on tomorrow



Ready to use

Two dozen use cases come out of the box

Fusion Analytics gives you a head start with over two dozen use cases for **finance**, **HR**, **supply chain**, **sales**, and **marketing**.

Fusion ERP Analytics

- Manage Supplier Risk
- Enhance Procure-to-Pay
- Monitor Project Costs
- Improve Payment Performance
- Improve Days Sales Outstanding
- Identify Top Profitability Drivers

Fusion HCM Analytics

- Analyze Team Effectiveness
- Examine Unplanned Absences
- Track Diversity Indicators
- Compare Compensation Plans
- Monitor Internal Mobility
- Analyze Employee Engagement

Fusion SCM Analytics

- Identify Demand Trends
- Discover Order-to-Cash Bottlenecks
- Uncover Cost Savings Opportunities
- Enhance Procurement Effectiveness
- Align Inventory with Demand
- Evaluate Order Fulfillment

Fusion CX Analytics

- Margin & Profitability Analysis
- Acquisition Cost vs Lifetime Value
- Loyal Customers/Renewals/Churn
- Predictable Revenue
- White-Space Analysis
- Discounts by Product

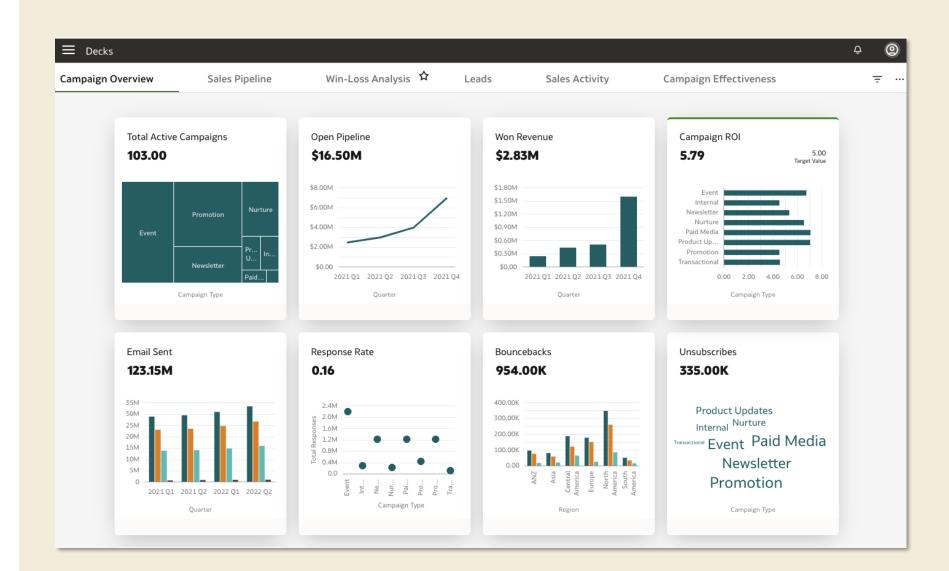


Ready to use

Dashboards that are made for you

Fusion Analytics offers role-based dashboards for all your core business processes and reduces cross-departmental analysis complexity with a common data model and dozens of subject areas mapped to your core processes for:

- Record to Report
- Procure to Pay
- → Plan to Produce
- ➡ Hire to Retire
- Lead to Revenue





Ready to use

It's easy to explore all the metrics

Click <u>here</u> to see more than 2,300 prebuilt metrics for ERP, HCM, SCM, and CX. These metrics are organized into more than 70 analytic subject areas as shown below.

ERP					CX			SCM			НСМ					
Procurement - Spend	PPM - Project Revenue	PPM - Project Commitments	PPM - Projec Budgets	t Financia Profita	hility	nancials - GL Detail ransactions	CX - Subscriptions	CX - Subscription Historical Trend	CX - Subscription Bill Line	CX - Service Request Milestone	SCM - Transfer Orders	SCM - Sales Orders Holds	SCM - Sales Orders	HCM - Workforce Rewards - Workforce Compensa	HCM - Workforce Rewards - Salary Basis	HCM - Workforce Gains and Losses
Procurement - Requisitions	PPM - Project Invoices	Financials - GL Budgets	Financials - Assets Transactions	Financi Assets Ar		nancials - AR ransactions	CX - Service Request Lifecycle	CX - Service Request	CX - Opportunity Stage Progression	CX - Opportunity Snapshot	SCM - Picking and Shipping	SCM - Item Cost	SCM - Inventory Valuations	HCM - Workforce Core	HCM - Workforce Absence Management	HCM - Talent Review Meetings
Procurement - Receipts	PPM - Project Funding	Financials - GL Balance Sheet	Financials - AR Revenue	AP Aging	Financials - AR Adjustme	Financials - AP Payments	CX - Opportunity Revenue Line Snapshot	CX - Opportunity Quote	CX - Opportunity Activity	CX - Opportunity	SCM - Inventory Transactions	SCM - Inventory Receipts	SCM - Inventory Balances	HCM - Talent Profile	HCM - Talent Acquisition	HCM - Succession Management
Procurement - Purchase Orders	PPM - Project Forecasts	Financials - GL Account Analysis	Financials - AR Receipts and Applications	Financials - A Liabilities	Financia - AP Holo		CX - Opportunity Revenue Line	CX - Leads	CX - Campaign Opportunity Revenue Line	CX - Campaign Members	SCM - COGS and Gross Margin	Procurement - Requisitions	Procurement - Receipts	HCM - Profile Matching	e HCM - Journeys	HCM - Goals and Career
Procurement - Agreements	PPM - Project Costs	Financials - EXM Employee Expenses	Financials - AR Credit Memo Applications	Financials - AF Invoices			CX - Opportunity Aging Quote Line	CX - Lead Activity	CX - Campaign Activity Analysis	CX - Activity	Procurement - Spend	Procurement - Purchase Orders	Procurement - Agreements	HCM -		Develop
						s - AP Aging								Performance Managemen		Check-Ins



Connected and continuous

Connected System of Insight. Keeping your applications and analytics in sync is crucial so there's no disruption in operational insights. Fusion Analytics certifies each new release of Oracle Cloud Applications so when new data is added or schemas change, you can trust that the data is always up to date. All this without the complexity of rewriting code as the underlying data changes. In addition, Fusion Analytics security framework is shared by Oracle Cloud Applications to keep your data safe and secure.

Continuous Innovation. As your transformation journey evolves so too will your analytic needs. Your users will expect more connected insights, faster access to new data, new innovations, and better models to predict what's next. Fusion Analytics is continuously updated with new metrics and the data platform is natively connected to Oracle Cloud Applications. To keep ahead of the growing demand for insights, our quarterly releases include hundreds of new metrics, new platform capabilities (e.g. natural language, mobile, visualizations), new connectors, as well as improvements to the existing business content.

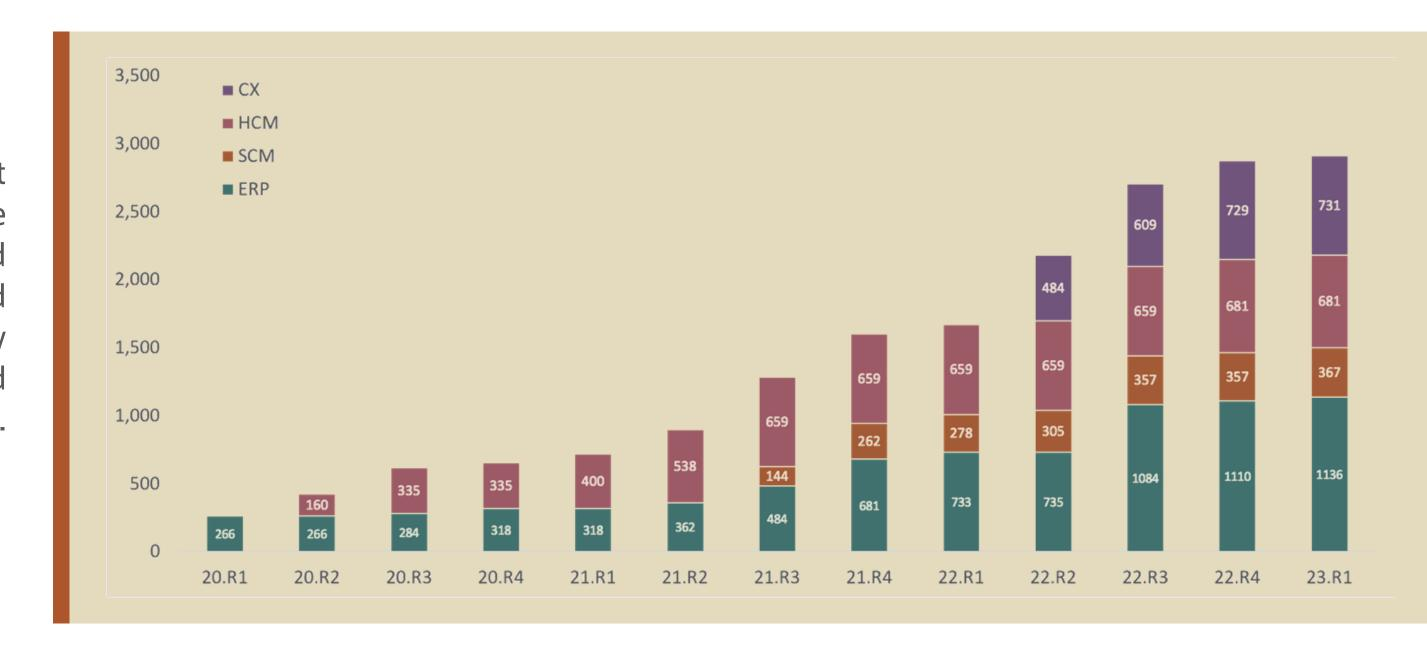
Our continuous innovation keeps your insights and applications connected



Connected and continuous

New metrics mean new use cases

Fusion Analytics was first introduced in 2020. Since that time, we have delivered delivered 13 releases and expanded the metric library to address new and emerging use cases.



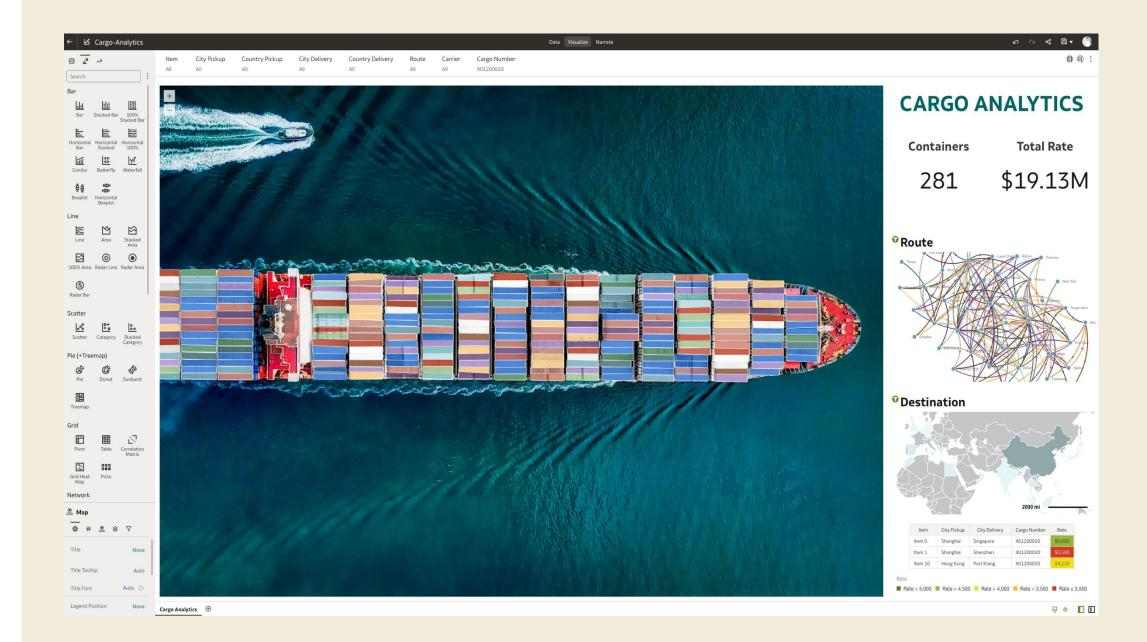


Power of the platform

Open to build on any data in any location

The platform that powers Fusion Analytics is Oracle Analytics Cloud, which is embedded and included in your SaaS subscription. It's a cloud native analytic platform that provides all the capabilities you need to build advanced analytic applications on any data in any location.

Oracle recognizes that analytics is never a one-size-fits-all technology, and many customers need to build applications that are unrelated to Oracle Cloud Applications and tailored to their industry. Using Oracle Analytics Cloud, our customers have built dozens of innovative and unique applications.





Power of the platform

Advanced analytic use cases for Oracle Analytics Cloud

Agriculture	Consumer Goods	Communications	Energy
Precision farmingYield analysis	Trade promotion response	Network analysisARPU analysis	Consumer demandPredictive maintenance
Financial Services	Government	Healthcare	Higher Education
Loan to valueCustomer lifetime value	Public healthInfrastructure aging analysis	Fraud detection on medical claimsHospital utilization and patient flow	Predicting enrollment yieldImproving student outcomes
Manufacturing	Retail	Transportation	Oil & Gas
Warranty analysisCustomer segmentation	Reverse supply chain logisticsDaily store reporting	Crew schedulingRoute profitability	Predictive maintenanceDrilling optimization

Retail Sustainable Sourcing

Oracle Analytics is used to track the proportion of sustainable materials used in their fashion products, and to demand forecasting to adjust production to customer need.

Yamamay, Italy

Travel & Transportation Loyalty Marketing

Oracle Analytics is used to target promotions and travel opportunities to customers based on historic behaviors, improving retention and furthering expansion.

Classic Travel, Sri Lanka

Healthcare Hospital Wait-Time

Oracle Analytics is used to monitor hospital wait-times, apply ML models to identify reasons for delays, and run Al on X-ray scans to prioritize at-risk patients.

Hapvida Saude, Brazil

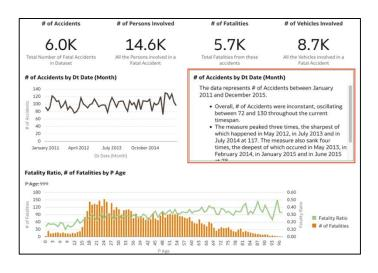
Analytic Strategy for Oracle Cloud Applications

12

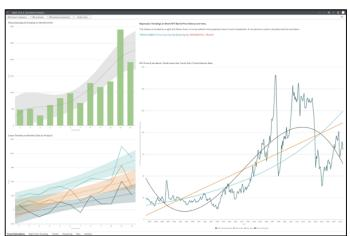


Power of the platform

Unlike piecemeal alternatives, Oracle Analytics Cloud connects all your analytic processes into a single cloud service.











Data visualization to tell more compelling stories



Embedded machine learning to build no-code predictive models to uncover hidden patterns



Open data source connectivity to more than 35 out-of-the-box native connectors



Data preparation and enrichment to ingest, repair, extend and combine data using self-service dataflows



Enterprise semantic modeling tools to define a consistent set of curated definitions and secure all your data



Mobile experience so you can stay connected with automated delivery of relevant insights



Flexible deployment so you can start on-premises or in the cloud – its your choice



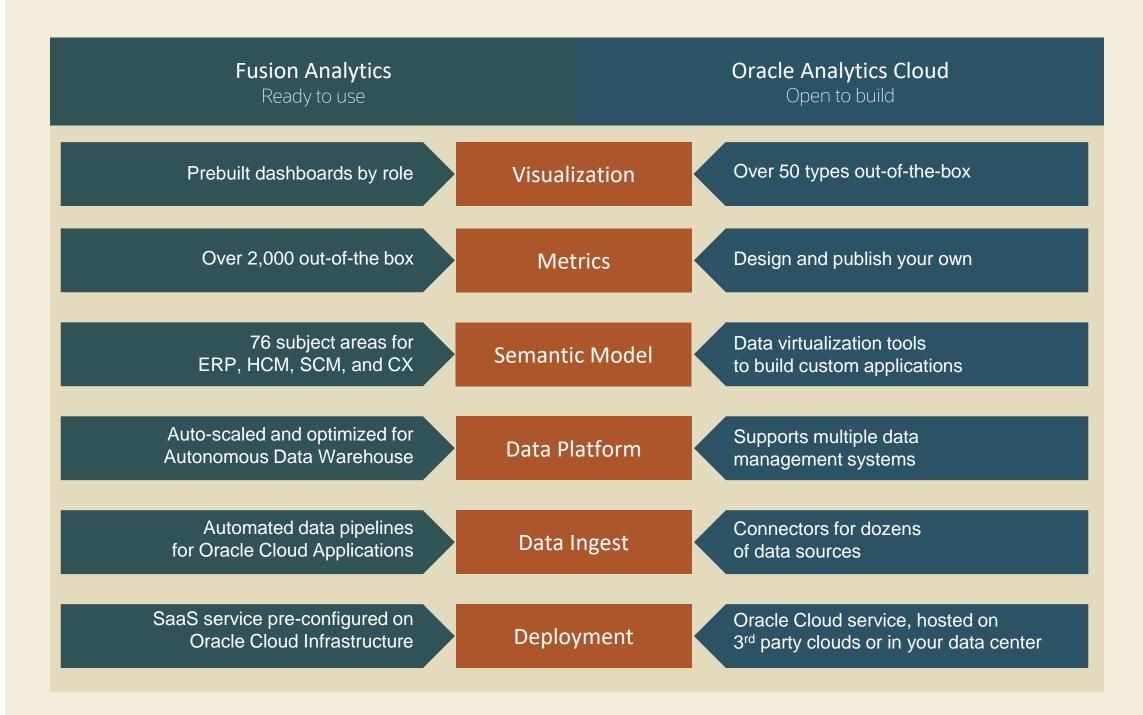
Best of both worlds

Why compromise when you can have the best of both worlds. With Oracle, business people can benefit from the speed of innovation and ready to use SaaS application of Fusion Analytics and developers can build analytic applications using the power of Oracle Analytics Cloud.

Both business people and developers need six key capabilities to be successful and Oracle provides best fit solutions for both worlds. The six areas include:

- Visualization Both Fusion Analytics and Oracle Analytics Cloud provide innovative ways to help business people tell better data stories.
- Metrics Fusion Analytics provides pre-built metrics out of the box, while Oracle Analytics Cloud provides you the ability to design your own.
- **Semantic Model** both use the prebuilt subject areas in Fusion Analytics and build your own.
- Data Platform Fusion Analytics is optimized for Oracle Autonomous Data Warehouse whereas Oracle Analytics Cloud is open to non-Oracle data management systems.
- **Data Ingest** Oracle automates all your data pipelines for Oracle Cloud Applications and Oracle Analytics Cloud has connectors for dozens of data sources and 3rd party applications.
- Deployment Fusion Analytics comes preconfigured on the Oracle Cloud Infrastructure whereas Oracle Analytics Cloud can be deployed on-premises, in Oracle Cloud Infrastructure or hosted in 3rd party clouds.

Tailor made for both business people and developers





Bottom line

Fusion Analytics is the best place to start your analytics journey because it comes preconfigured and ready to use. Custom solutions have higher development costs and are more complex to maintain, improve and keep connected with your Oracle Cloud Applications. Below are the nine reasons why buying a prebuilt SaaS application is better than building it yourself.

Why Fusion Analytics No need to define, develop and enhance your metrics – we put best practices in the box

No need to test and retest as new cloud applications are released – we handle it for you so there is no disruption in your analysis

Applications

Eliminates data

redundancy and data

replication for cross-

departmental analysis –

so there is a common

maintain the data model and tune performance – so you don't have to No custom schema and no custom ETL to design, build and maintain

Open to extend with non-Oracle data – so no need to duplicate data

Because it delivers

More than 2,300 ready to use KPIs, metrics, dashboards, and reports

A cloud-native data platform that is continuously connected to your Oracle Cloud

High performant, prebuilt data model

We connect the data.

Rapid implementation with easy to use configuration tools

Data augmentation tools and an advanced analytics cloud platform to integrate external data such as Salesforce, SAP, and others

Why Fusion Analytics

Inherits users and job roles from Oracle Cloud Applications – so you don't have to maintain separate security profiles

Single shared data model that connects over 70 departmental subject areas No code to write or maintain. Oracle automates and manages the end-to-end data processes – so you don't have to

Pre-built ETL and automated data pipelines for Oracle Cloud Applications No knobs to push or dials to turn. Fusion Analytics auto-scales to meet the growing data volumes in your Oracle Cloud Applications

A SaaS analytic application that's built to scale

Because it delivers

Role-based security synchronized with your Oracle Cloud Applications



Stay connected



Join the Oracle Analytics Leaders program to learn from your peers, share best practices, promote your success and shape our products.



Participate in the Cloud Customer Connect to meet the experts, share your product ideas, pose questions and engage in the community



Read the Oracle ACE blogs on analytics to get deep dive product info



Join a user group such as the Analytics and Data Oracle User Community



Follow Oracle Analytics on LinkedIn.





ORACLE

About the Author



Rich Clayton

Vice President of Product Strategy
Oracle Analytics

Rich Clayton is VP of Product Strategy for Oracle Analytics and is responsible for the global adoption of Oracle's analytic products. He has a passion for data and coaches customers on how to succeed in analytics. He is a featured speaker at analytics forums around the world on the future of analytics, machine learning, and artificial intelligence.

Before joining the technology industry, Rich held various corporate finance roles and was a CPA with McGladery in Chicago. Rich teaches analytics at University of Oregon, is the board chair for the analytics program at Cal Poly, and led the development of the first Business Analytics MBA program in Iowa. He earned his bachelor's degree in accounting at Loras College and attended University of Chicago's Executive Leadership program.

Contributing Authors

Emily Cikovsky, Duncan Fitter, Joey Fitts, Gabby Rubin, Stefan Schmitz, Madeleine Groeger-Wilson

ORACLE

ORACLE CORPORATION

Worldwide Headquarters
2300 Oracle Way, Austin, TX 78741 USA

Call +1800.ORACLE1 or visit oracle.com.

Outside North America, find your local office at:

oracle.com/contact

Copyright © 2023, Oracle and/or its affiliates. All rights reserved. This document is provided for information purposes only, and the contents hereof are subject to change without notice. This document is not warranted to be error-free, nor subject to any other warranties or conditions, whether expressed orally or implied in law, including implied warranties and conditions of merchantability or fitness for a particular purpose. We specifically disclaim any liability with respect to this document, and no contractual obligations are formed either directly or indirectly by this document. This document may not be reproduced or transmitted in any form or by any means, electronic or mechanical, for any purpose, without our prior written permission.